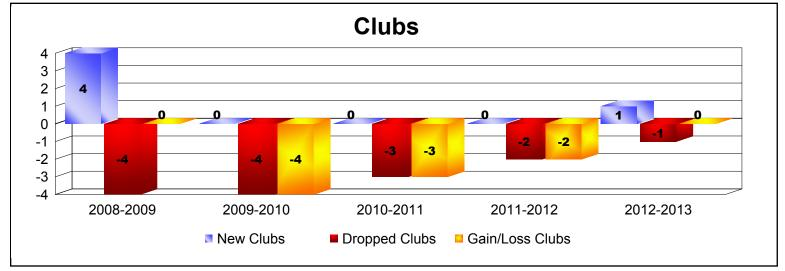
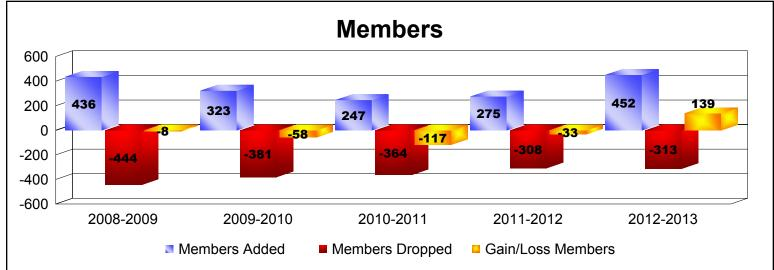
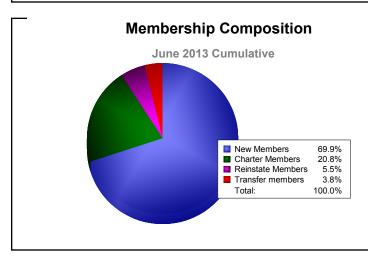
District 2 S3

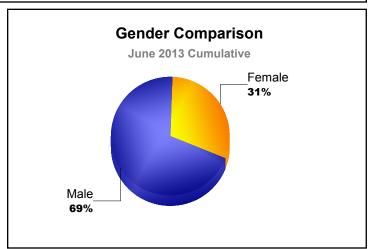
As of June 2013 Cumulative

Year	New Clubs	Dropped Clubs	Gain/ Loss Clubs	New Members	Charter Members	Reinstate Members	Transfer Members	Total Member Added	Total Members Dropped	Gain/ Loss Members
2008-2009	4	-4	0	253	139	25	19	436	-444	-8
2009-2010	0	-4	-4	283	0	15	25	323	-381	-58
2010-2011	0	-3	-3	208	0	28	11	247	-364	-117
2011-2012	0	-2	-2	255	0	11	9	275	-308	-33
2012-2013	1	-1	0	316	94	25	17	452	-313	139
Average	1	-3	-2	263	47	21	16	347	-362	-15









MBR0065 Page 1 of 1 9/12/2013 11:18:07AM